# COOPER LIGHTING - LUMARK®

#### DESCRIPTION

The Lumark OZ Wedge is a compact, economical alternative to traditional outdoor floodlighting. The black or white finishes provide lasting durability with optics that deliver optimum beam control. U.L. listed and labeled for wet locations. CSA certified.

#### SPECIFICATION FEATURES

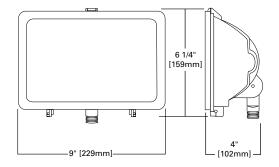
- Die-cast aluminum housing finished in black or white paint for lasting durability
- Adjustable stem mounting arm fits 1/2" NPS outlet box cover
- Anodized aluminum reflector provides maximum beam control and efficiency
- Porcelain lamp sockets for 300-500W quartz lamp
- Heat- and weatherresistant gasketing seals out external contaminants
- Hinged door frame has toolless entry latch
- U.L. listed for wet locations. CSA certified
- Approximate net weight: 3 lbs. (1 kgs.)



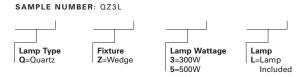
**QZ** WEDGE

3 0 0 - 5 0 0 W Quartz

FLOODLIGHT



### ORDERING INFORMATION



Options (add as suffix)
WHT=White

Accessories (order separately)
NKS-BZ=2" Slipfitter—Bronze
NKS-WHT=2" Slipfitter—White

NOTES: 1 Standard unit has 1/2" NPT threaded knuckle for mounting. 2" slipfitter is available as an accessory. 2 120 Volt operation only. 3 Specifications and dimensions subject to change without notice.

# DESCRIPTION

The Lumark LQL1500 has a heat- and impact-resistant clear glass lens, mounted in a gasketed, die-cast hinged aluminum door with captive screw fasteners for positive latching. U.L. listed and labeled for wet locations. CSA certified.

## SPECIFICATION FEATURES

- Captive screw fasteners provide positive weatherproof seal
- Finished in dark bronze paint
- Clear tempered glass lens is heat- and impact-resistant
- Quartz lamp provides white light for excellent color rendition
- Die-cast aluminum door is sealed with fullcircumference gasketing to die-cast aluminum housing installation to J-box and can be wall or eaves mounted
- Integral hinge design permits hands-free relamping and easy door removal
- Adjustable stem mounting arm fits 1/2" NPT outlet box cover
- U.L. listed for wet locations. CSA certified
- Approximate net weight: 4.5 lbs. (2.5 kgs.)

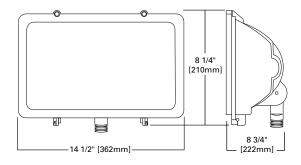


**LQL1500** QUARTZ FLOOD

1500W (Max.)
Quartz

FLOODLIGHT

[240V LAMP INCLUDED]



## ORDERING INFORMATION

CAMBLE	NULLA DED.	101150014/1040
SAMPLE	NUMBER:	LQL1500WL240

Catalog	Lamp	Lamp		
Number	Wattage	Type	Voltage	Color
LQL1500WL240	1500W	T3 Quartz	240V	Bronze